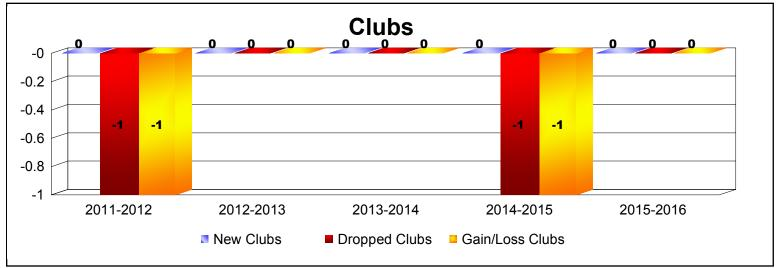
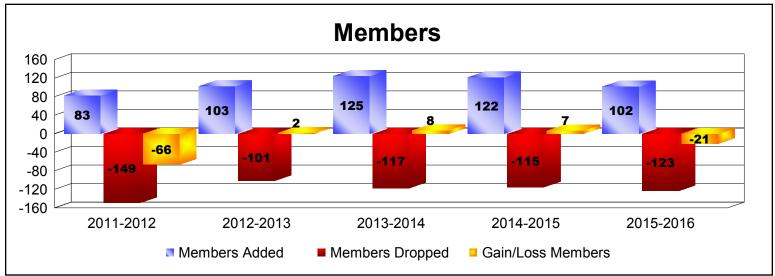
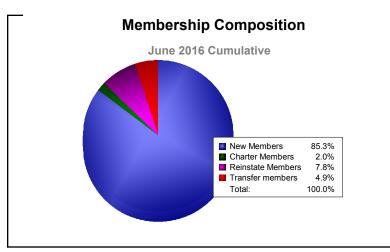
District A 9

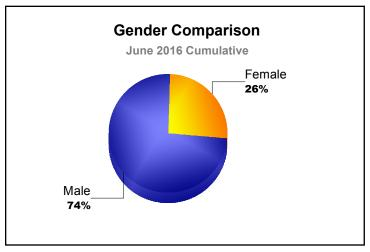
As of June 2016 Cumulative

Year	New Clubs	Dropped Clubs	Gain/ Loss Clubs	New Members	Charter Members	Reinstate Members	Transfer Members	Total Member Added	Total Members Dropped	Gain/ Loss Members
2011-2012	0	-1	-1	75	0	3	5	83	-149	-66
2012-2013	0	0	0	88	0	3	12	103	-101	2
2013-2014	0	0	0	112	1	4	8	125	-117	8
2014-2015	0	-1	-1	100	5	9	8	122	-115	7
2015-2016	0	0	0	87	2	8	5	102	-123	-21
Average	0	0	0	92	2	5	8	107	-121	-14









MBR0065 Page 1 of 1 9/15/2016 10:41:54AM